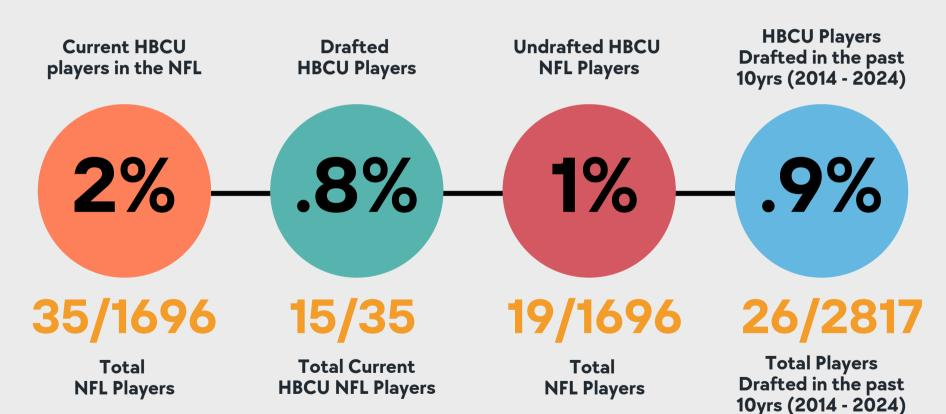


# HBCU'S IN THE NFL



Historically Black Colleges are disproportionately represented in the NFL. The data below outlines a 10yr history (2014- 2024) of HBCU players in the NFL.







## **UNDRAFTED HBCU PLAYERS BY NFL TEAM**



\* 2014-2024

#### \*5/32 NFL TEAMS HAVE O INTERACTIONS WITH A HBCU PLAYER IN THE PAST 10YRS

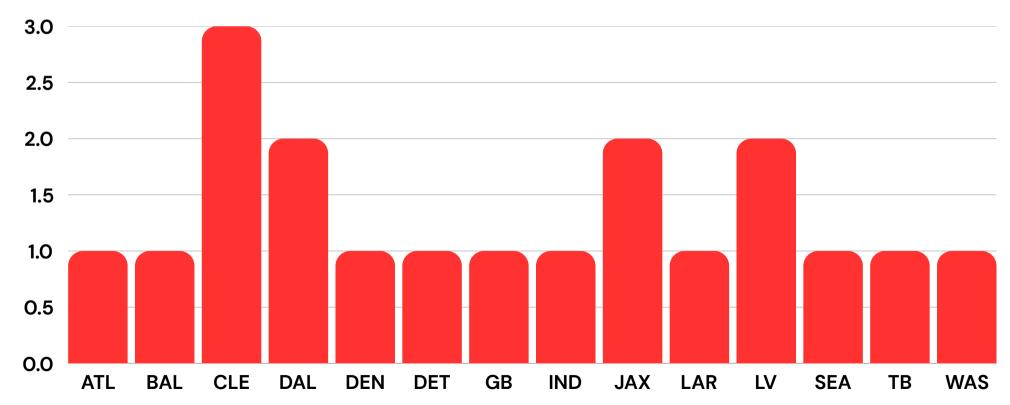










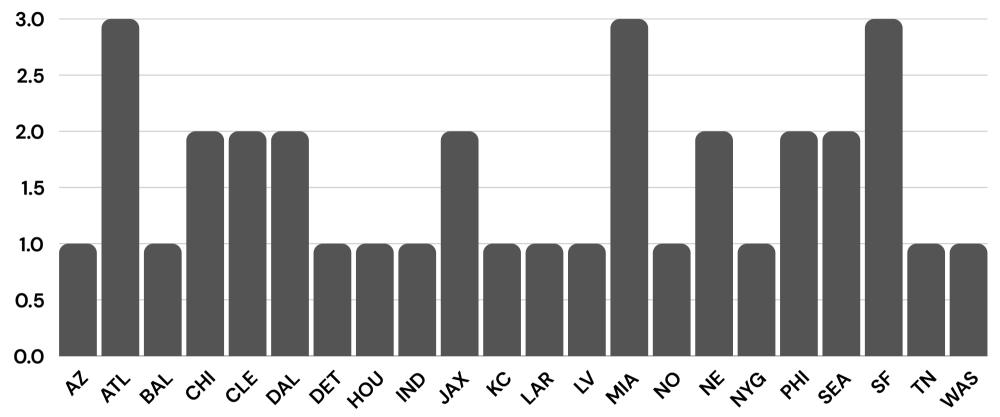




### **2024 NFL HBCU PLAYERS BY TEAM**



\*35/1696 CURRENT NFL PLAYERS CAME FROM AN HBCU



#### **NFL TEAMS CURRENTLY WITHOUT A HBCU PLAYER**



- CAR
- GB
- MIN
- TB



- BUF
- LAC
- CIN
- NYJ
- DEN
- TN

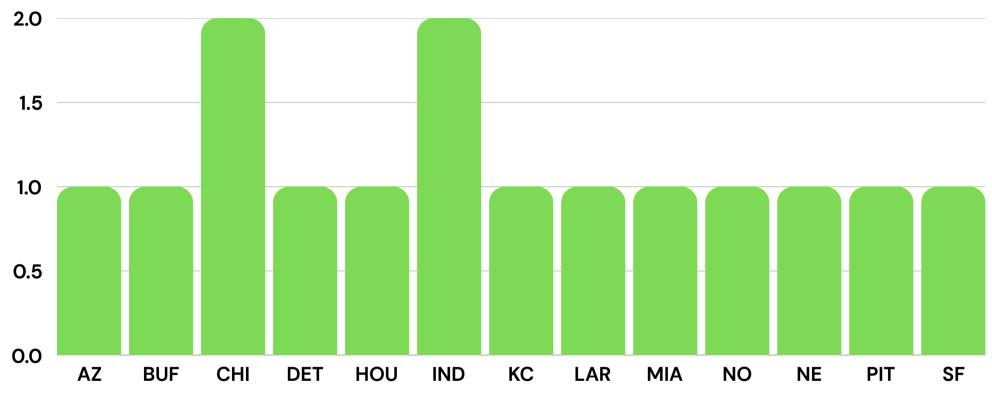


### **HBCU DRAFTED PLAYERS BY TEAM**



\* 2014-2024

#### \*13/32 NFL TEAMS HAVE DRAFTED A PLAYER FROM A HBCU IN THE PAST 10YRS



#### NFL TEAMS THAT HAVE NOT DRAFTED A HBCU PLAYER IN THE PAST 10YRS



- ATL
- MIN
- TB

- CAR
- NYG
- WAS

- DAL
- PHI
- GB
- SEA



- BAL
- LV
- CLE

• CIN

LAC

JAX

TN

- DEN
- NYJ

**#DRAFTHBCUPLAYERS** 



14

12





2

### HBCU'S IN THE NFL BY CONFERENCE

The HBCU's in the NFL Report provides a comprehensive overview of HBCU players in the NFL over the past 10yrs, by conference.

Current NFL HBCU representation by conference
34/1696 Current NFL Players came from an HBCU

41%

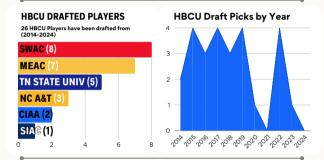
35%

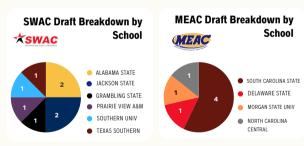
9%

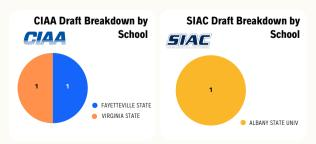
6%

6%

3%







PR with Integrity, Leadership & Confidence www.LeeJohnsonGlobal.com